





# **SPLIT TYPE & MONOBLOC TYPE**

High Power model Comfort model Compact model





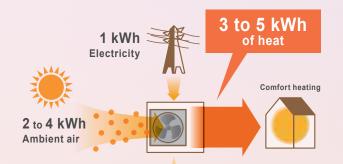
Fujitsu General **WATERSTAGE** realizes considerable energy saving operations by the Heat pump heating system using the ambient air energy

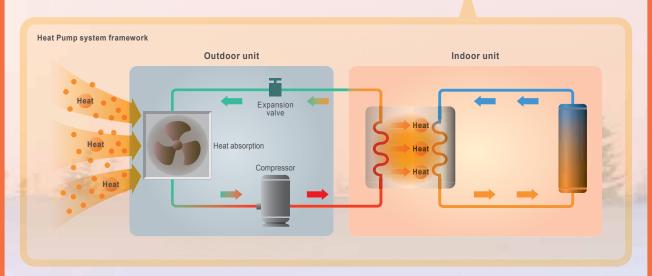


Environmentally friendly water heating system applying heat pump technology that collects heat from the outdoor air

### WHAT'S A HEAT PUMP?

Absorbing the free energy from atmosphere. Heat pump system requires only 1 kW of electricity to generate 3 to 5 kW thermal energy.





PRIMARY ENERGY USAGE REDUCED DRASTICALLY!

Proportion of primary energy into heating energy of 100%



 $^\star \text{Electricity}$  loss is different due to power plant. Example efficiency of power plant : 36%

**WATERSTAGE** makes an Economical and Clean hot water heating system by Heat Pump





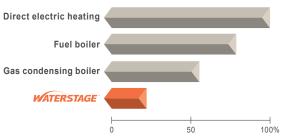
# Advantages of WATERSTAGE™

# LESS CO2 EMISSIONS

This environmentally-friendly system substantially reduces CO<sub>2</sub> emissions compared to conventional gas and hydro carbons combustion.

Advantages





\*Calculations based on data provided by European Program-2001` for EU27 Fuel boiler efficiency: 89%, Gas boiler efficiency: 93%

## **LOW RUNNING COST**

Running cost is low and economical by high efficiency heat pump technology.

Advantages

### Average annual running cost

Direct electric heating

Fuel boiler

Gas condensing boiler



\*The values may vary depending on installation, location, and operating conditions.

### **CLEAN AND HEALTHY**

Since burners are unnecessary, NOx and other harmful substances are not generated.

Advantages



Clean Air Conditioning



# EASY INSTALLATION AND MAINTENANCE

All components are built into compact outdoor unit or hydraulic unit.



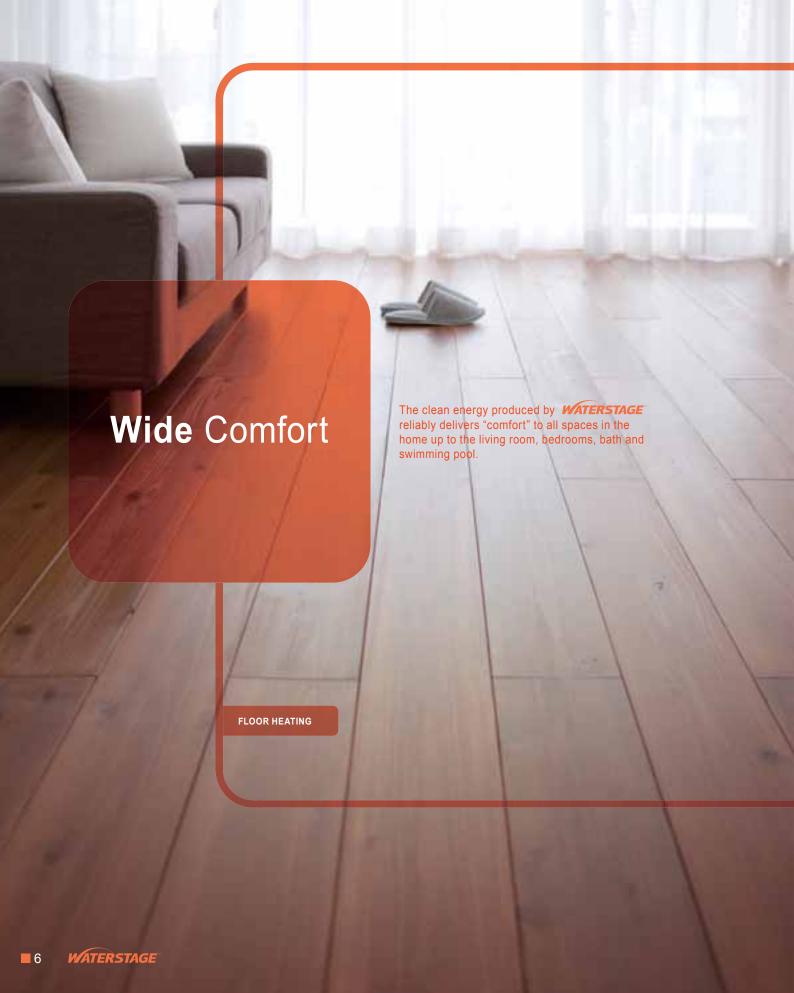
# Well structured Hydraulic unit.

Sophisticated arrangement of hydraulic units, allows easy piping and maintenance

No chimney sweep

No pollution Low maintenance cost

# Complete Solution meets various needs





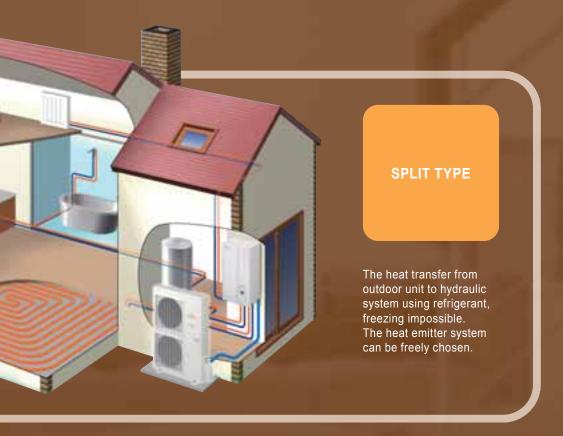








# Product lineup for various needs





Type Series **Features** Power source 5 kW 6 kW 8 kW 10 kW Capacity range 11 kW 13 kW 14 kW 16 kW

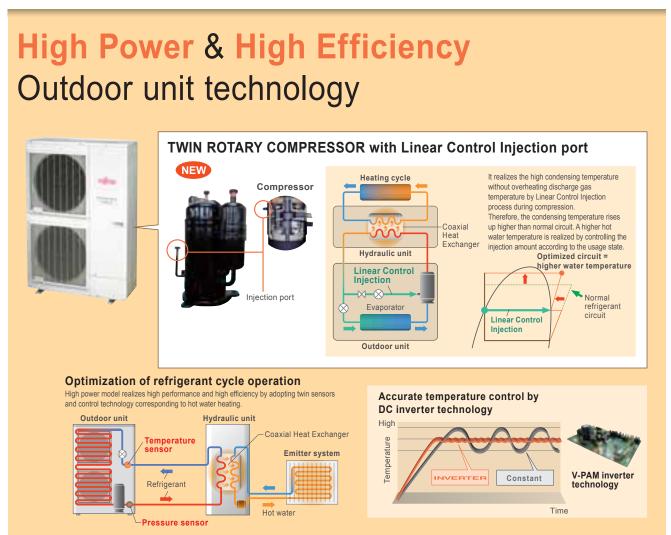
	SPLIT	MONOBLOC TYPE					
High po	ower series	Comfort series	Compact series				
Usable outdoor temperature: -25°C	ull-range heating type	Usable outdoor temperature: -15°C Standard type	Usable outdoor temperature: -20°C  Space saving type				
	NEW Hydraulic unit	Hydraulic unit	Control box				
Outdoor unit  Capacity range:	NEW NEW 11/14/16 kW	Outdoor unit  5 / 6 kW 8 kW 10 / 13 / 16 kW	Monobloc unit				
60°C hot water supple temperature     Powerful heating callow outdoor temperature     Different heating system floor heating, radiated the Heating and DHW in Outdoor low noise further the Energy saving peak	ply even at -20°C outdoor  pacity supplied even at ature  stem can be used. Like ors and others*  n one system*  unction*  cut function*  eater for backup provided	50°C hot water supply even at -15°C outdoor temperature     Floor heating and radiators can be used together.     Heating and DHW in one system.*     Additional electric heater for backup provided     Up to two independent control circuits.*	• 55°C hot water supply even at -20°C outdoor temperature     • Heating and DHW in one system.*     • Antifreeze function     • One control circuit connectable.*				
1Ø 230V / 50Hz	3Ø 400V / 50Hz	1Ø 230V / 50Hz	1Ø 230V / 50Hz				
		•					
		•					
		•	•				
		•	•				
			*Optional parts are required.				

\*Optional parts are required.

# High Power series

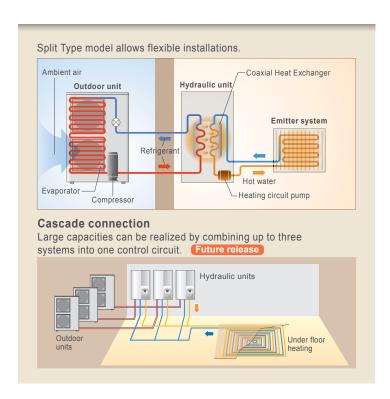


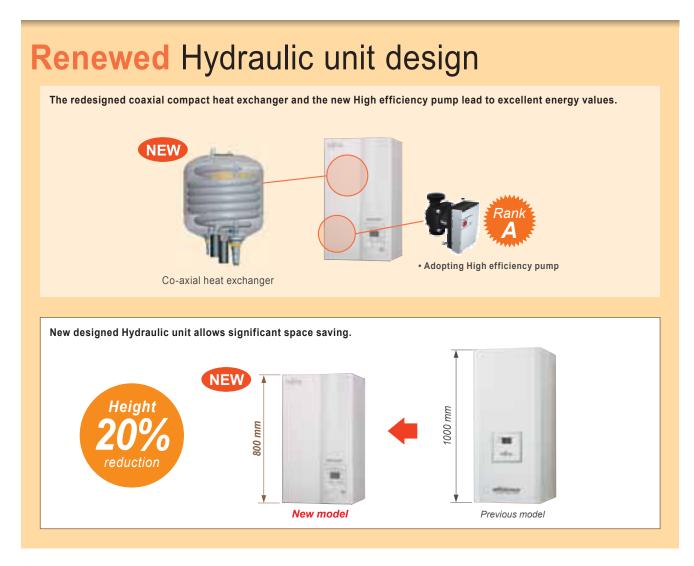




High power models realizes
high heating capacity and high
efficiency by newly developed
"Linear Control Injection
Technology" and "Coaxial Heat
Exchanger".

These properties are the key for a reliable heating operation throughout the whole yeareven in a strong winter.





# High Power series

# **Powerful** Heating

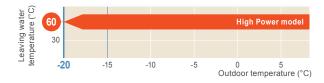
High power models realize high leaving water temperature and high heating capacity even at low ambient temperature by newly developed "Linear Control Injection Technology". It is possible to provide high water temperature and warm rooms in cold regions.

### HIGH LEAVING WATER TEMPERATURE

No backup heater

High leaving water temperature of 60°C keeps to -20°C of outdoor temperature without using backup heater.

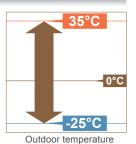




# Extended operation range down to -25°C

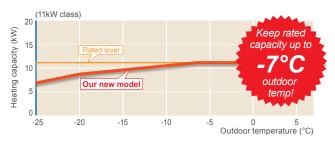
Improved operation range down to -25°C outdoor temperature





# Strong & Powerful heating capacity

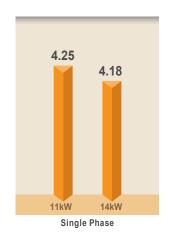
Keeping the rated heating capacity up to -7°C outdoor temperature

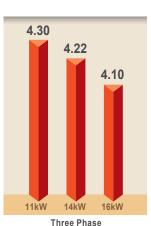


# **High** Efficiency

Energy efficiency is improved by the linear Control Injection Technology and the optimization of refrigerant cycle control. High power model realizes high performance and high efficiency by adopting twin sensors and control technology corresponding to hot water heating.

### **HIGH COP**

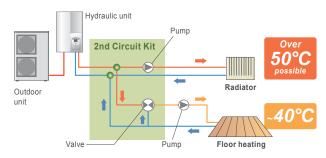






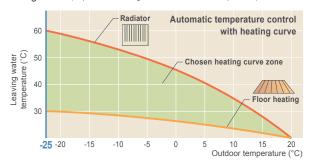
# **Intelligent** Control

### 2 ZONE INDIVIDUAL CONTROL\*



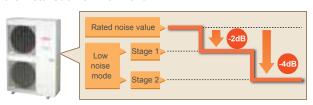
### **AUTOMATIC HEATING CURVE CONTROL**

Automatic temperature regulation in accordance with heating curve (Depends on heating terminal and outdoor temperature)



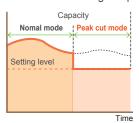
# 2 STAGE LOW NOISE MODE\*

Outdoor unit can be switched to silent mode, depending on the installation environment.



### **PEAK CUT FUNCTION\***

This function performs operation by setting a peak current value and reducing the power consumption.



Mode	The ratio of suppressing the power consumption						
1	100%						
2	75%						
3	50%						
4	Almost 0%						

### AND MORE

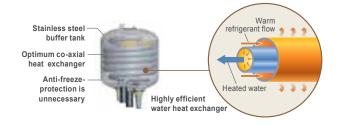
- Cooling operation is possible\*
- •Anti-Legionella function
- Additional electric heater control for backup
- •Cascade connection is possible.\* (Future Release)
- •Webserver can be connected.\*

\*Optional parts are required.

# **High** Reliability

### **HIGH DURABILITY**

- Corrosion protected
- •No flow switch and no filter necessary

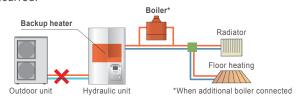


### **EASY INSTALLATION & MAINTENANCE**

- •All hydraulic components built in no additional selection for water flow required
- ·Lifting bars for an installation without any difficulty or risk
- ·Easy access for maintenance operations
- •Refrigerant pump down operation

### **EMERGENCY OPERATION**

System can be continuously supply hot water by built in back up heater or boiler, as emergency, even if an error is occurred.



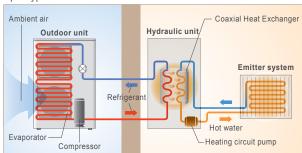


# **Comfort series**

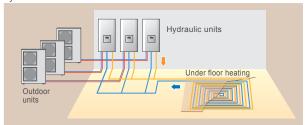


For Comfort series, optimized hot water control is realized by DC inverter technology.

Split Type model allows flexible installations.




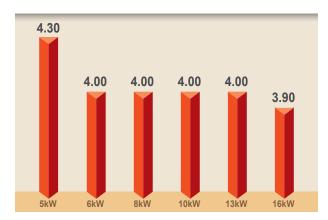
Large capacities can be realized by combining up to three systems into one control circuit.





# High efficiency & Comfort





# High Leaving water temperature of 50°C keeps to -15°C of outdoor temperature without additional heater. Leaving water temperature (°C) Leaving water temperature (°C) Leaving water temperature (°C)



-10

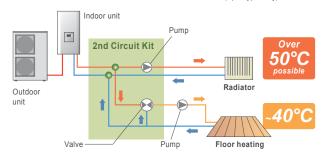
-5

0 5 Outdoor temperature (°C)

-15

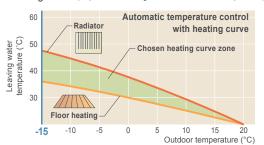
# **Intelligent** Control

2 ZONE INDIVIDUAL CONTROL\* (Split type only)



### **AUTOMATIC HEATING CURVE CONTROL**

Automatic temperature regulation in accordance with heating curve (Depends on heating terminal and outdoor temperature)



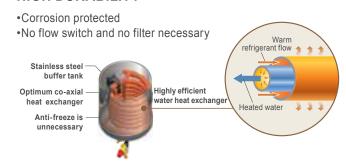
### AND MORE

- •Cooling operation is possible\*
- Anti-Legionella function
- •Possible to docking the boiler and electric heater for backup

\*Optional parts are required.

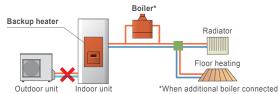
# **High** Reliability

### **HIGH DURABILITY**



### **EMERGENCY OPERATION**

System can be continuously supplied hot water by built in back up heater or boiler, as emergency, even if an error is occurred.



# Compact series



# **All-in-One Model**





# Compact & High Performance

### **HIGH COP**

High COP is realized by using a DC twin rotary compressor, inverter technology, and high efficient water heat exchanger.



\*Condition: Outdoor Temp. 7°C Heating Temp. 35°C.

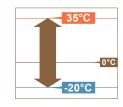
# High Leaving water temperature of 55°C keeps to -20°C of outdoor temperature without heater. High leaving water temperature of 55°C keeps to -20°C of outdoor temperature without heater. At -20°C outdoor temperature of 55°C heater outdoor temperature outdoor temperature of 55°C heater outdoor temperature outdoor outdoor temperature outdoor outdoor temperature outdoor outdoor

### **COMPACT & LIGHT WEIGHT DESIGN**



# Wide Operation Range

Possible to operate heating under -20°C of outdoor temperature



# **Intelligent** Control

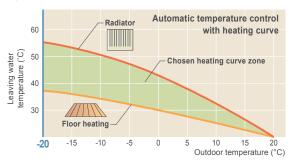
WIRED REMOTE CONTROLLER (CONTROL BOX) IS ADOPTED STANDARD.





### **AUTOMATIC HEATING CURVE CONTROL**

Automatic temperature regulation in accordance with heating curve (Depends on heating terminal and outdoor temperature)



### AND MORE

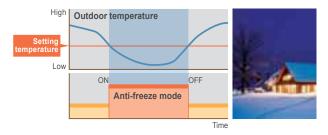
- ·Cooling operation is possible.
- Anti-Legionella function
- •Possible to docking the boiler or electric heater for backup\*

\*field supply

# High Reliability

### **ANTI-FREEZE FUNCTION**

Water circulation and compressor can be automatically performed at low outdoor temperature. Freezing of circulated water can be prevented.



# **EASY INSTALLATION & MAINTENANCE**

- •No installation of refrigerant circuit connections.
- ·Easy access for maintenance operations

# Smart & Comfort Control

The heating water temperature is controlled automatically depending on outdoor temperature. The place for the sensor can be chosen freely.

The room temperature and operation mode can be easily set. Options appear automatically by "plug & play".

# water operation Large LCD display ·Operation status display ·Error display Navigation and setting ·Selecting the heating menu •Setting program timer

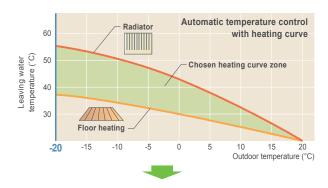
Simple operation mode setting

·Selecting the heating mode and Domestic hot

# **Comfort Control**

### **Automatic heating curve operation**

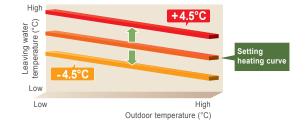
Automatic heating curve control based on outdoor temp and setting room temperature.



Heating curve off-set

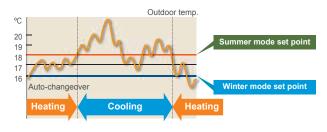
Adjust setting room temp.

This can be fine adjusted when too warm or too cold.



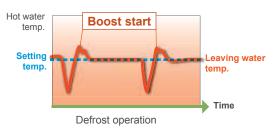
# **Auto-changeover**

If the cooling operation function is set, the system can automatically switch to cooling or heating, depending on the outdoor temperature to provide all-season comfortable air conditioning.



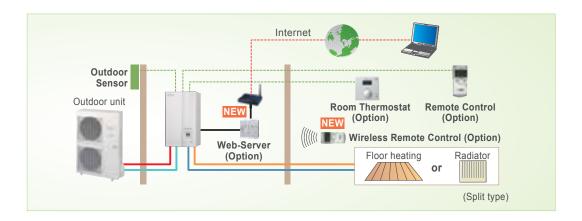
### Quick recovery from defrost operation

Keep setting room temperature during defrost operation by boost start operation



# REMOTE CONTROL - EXTENSION


Various remote controls are available on your hand. Remote control is also available via Web. All kinds of life styles are supported.



# **Energy Saving**

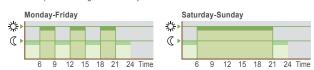
### **Programmed timer**

- •The setting of programmed operation can be easily set.
- •Changing the heating mode linked with time is possible.



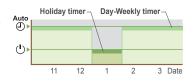
### Day-Weekly timer setting

- •The day-weekly timer can be set up for up to 3 times per day.
- •Allows separate settings for each day of the week.



### Holiday timer setting

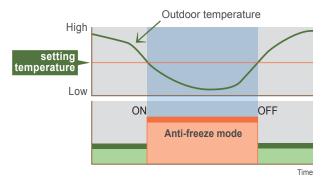
- •The holiday timer can be set up for up to 8 periods •If you are absent for a long time in
- •If you are absent for a long time in the winter, freezing of room can be prevented.



# Safety Function

### **Anti-freeze function**

Water circulation and compressor can be automatically performed at low outdoor temperature. Freezing of circulated water can be prevented.



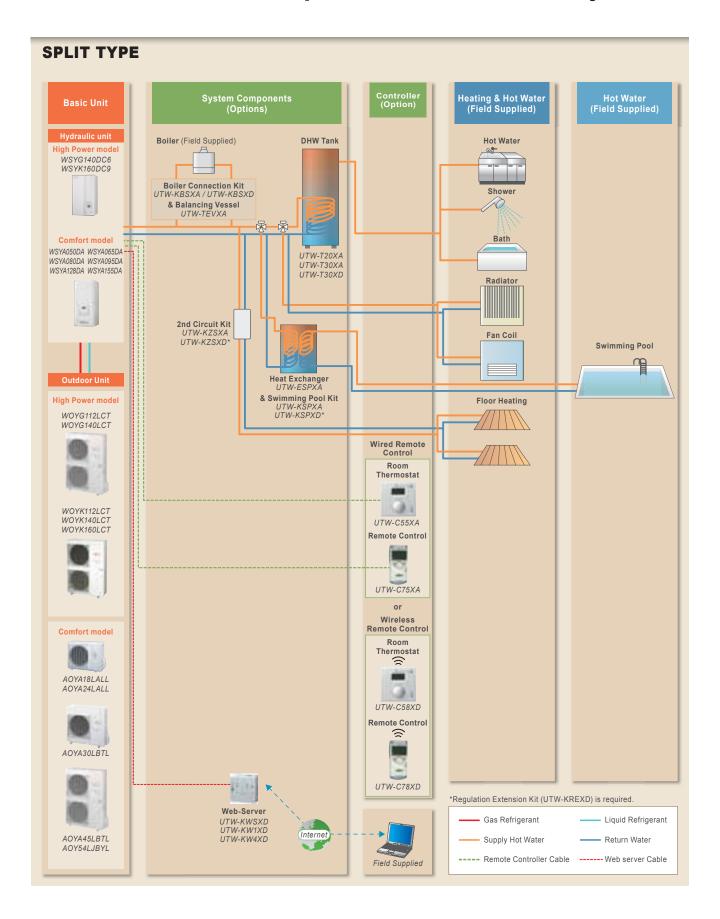
# **Anti-legionella function**

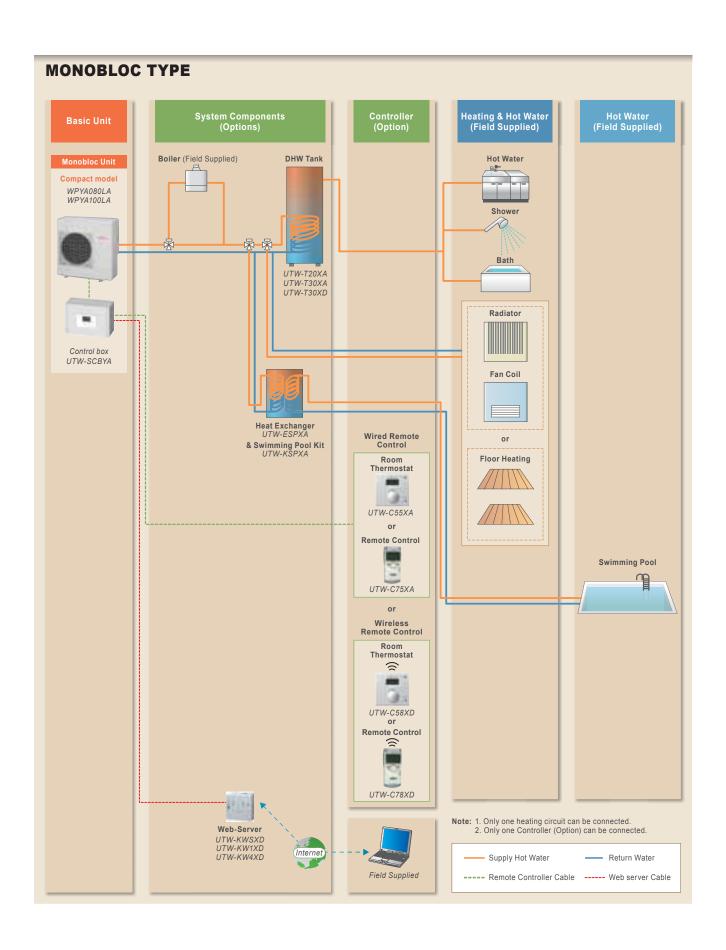
The growth of Legionella in DHW tank is suppressed and safe and clean hot water is supplied at all times.





# Total solution concept for comfort inside your home

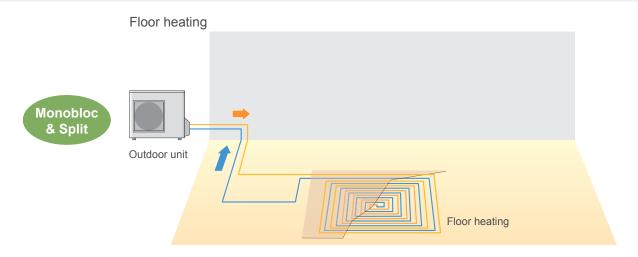




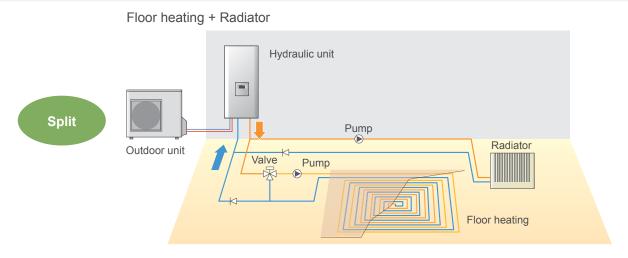
# Case studies

# **Space Heating**

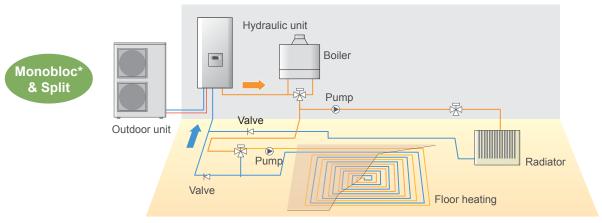
# Single heating system



# 2 emitter simultaneous heating (Individual control)



# **Boiler connected to heating (Boiler + Heating)**



# **Domestic Hot Water Combination**

# 2 types of heat distribution

Floor heating + Domestic Hot Water

Hot water Supply (e.g. for shower)

Tank

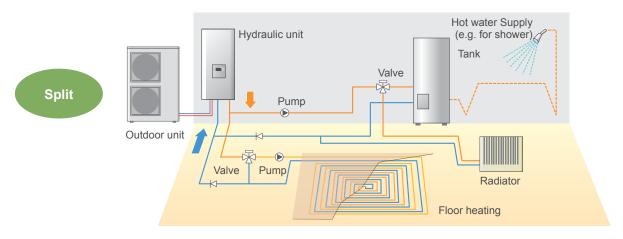
Outdoor unit

Pump

Floor heating

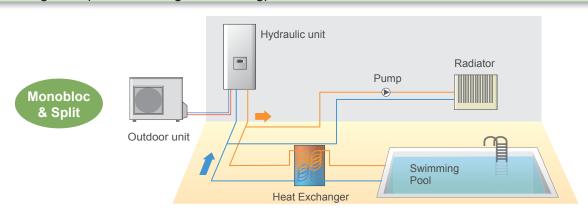
# 3 types of heat distribution

Floor heating + Radiator + Domestic Hot Water



# Others

# **Swimming Pool (Heat Exchanger & Heating)**

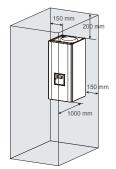


# Installation Limitations

# Equipment Installation

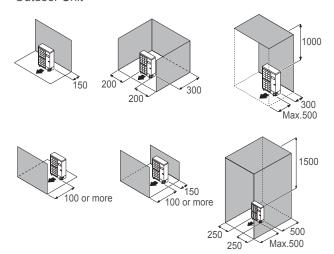
# **Split Type High Power Series**

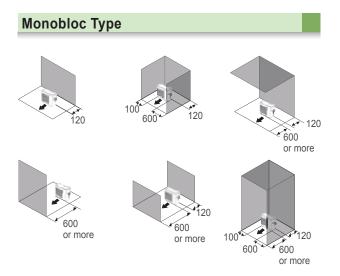
### Indoor Unit



- ·Hydraulic unit should be hung on the
- ·Weight < 80kg (including water)
- •Distances for maintenance should be respected


### **Outdoor Unit**





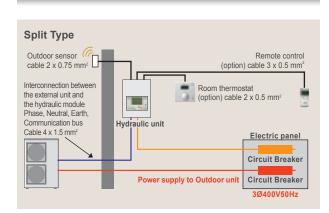
# Piping and Wiring

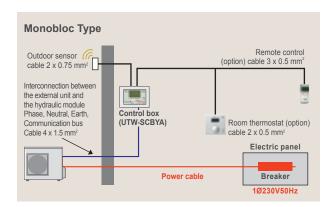
# **Piping**



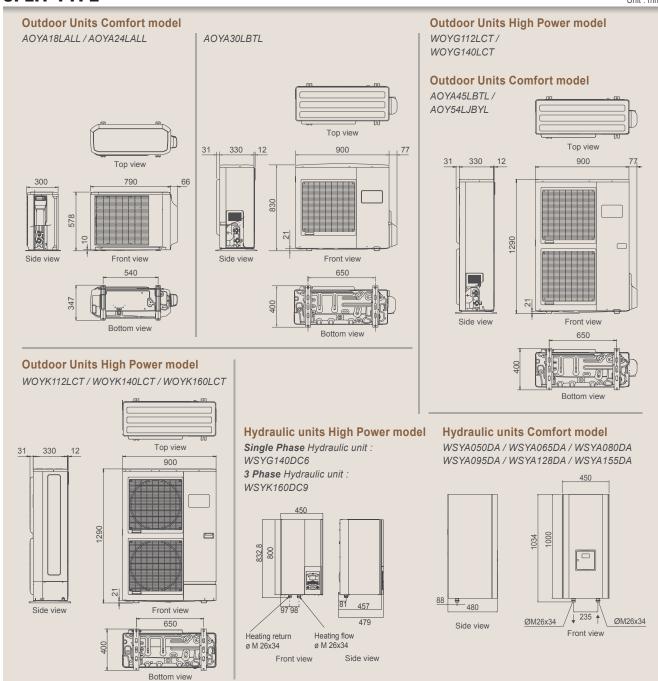
Series	Capacity range(kW)	<b>D</b> (m)	<b>L</b> (m)		
	5				
	6	15	5-15		
Comfort	8				
Oomore	10		5-20		
	13	20			
	16				
Lliada	11				
High power	14	15	5-20		
	16				

## **Electrical wiring**



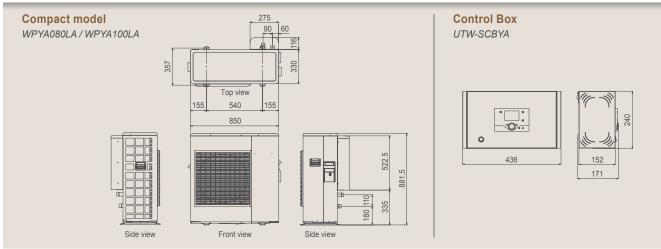


SPLIT TYPE



## **MONOBLOC TYPE**

Unit : mm



# **Optional Parts Compatibility**

Product Name		Model Name	Split type  High Power Series  Comfort Series								Monobloc type Compact Series				
			Single 11	Phase 14	11	3 Phase	16	5	6	Single 8	Phase 10	13	16	Single 8	Phase 10
2nd		UTW-KZSXA	_	_	_	_	_	•	•	•	•	•	•	_	_
Circuit Kit	NEW	UTW-KZSXD	•	•	•	•	•	_	_	_	_	_	_	_	_
Boiler	«دَوْرَةُ «دَوْرُةُ	UTW-KBSXA	_	_	_	_	_	•	•	•	•	•	•	_	_
Connection Kit	NEW D	UTW-KBSXD	•	•	•	•	•	_	_	_	_	_	_	_	_
Balancing Vessel	· Handy	UTW-TEVXA	•	•	•	•	•	•	•	•	•	•	•	•	•
DHW Kit	4	UTW-KDWXA	_	_	_	_	_	•	•	•	•	•	•	•	•
DHW KIL	NEW O	UTW-KDWXD	•	•	•	•	•	_	_	_	_	_	_	_	_
DHW Tank	200 Liter 300 Liter	UTW-T20XA UTW-T30XA	•	•	•	•	•	•	•	•	•	•	•	•	•
DHW Talik	NEW 300 Liter	UTW-T30XD	•	•	•	•	•	•	•	•	•	•	•	•	•
Circulating Pump	NEW	UTW-PHFXD	•	•	•	•	•	_	_	_	_	_	_	_	_
Swimming		UTW-KSPXA	-	_	_	_	_	•	•	•	•	•	•	•	•
Pool Kit	NEW	UTW-KSPXD	•	•	•	•	•	_	_	_	_	_	_	_	_
Heat Exchanger for Swimming Pool Kit	面。	UTW-ESPXA	•	•	•	•	•	•	•	•	•	•	•	•	•
Cooling Kit		UTW-KCLXA	_	_	_	_	_	•	•	•	•	•	•	_*	_*
Cooling Kit	NEW D	UTW-KCLXD	•	•	•	•	•	_	_	_	_	_	_	_*	_*
Regulation Extension Kit	NEW P	UTW-KREXD	•	•	•	•	•	_	_	_	_	_	_	_	_
Remote	wired	UTW-C75XA	•	•	•	•	•	•	•	•	•	•	•	•	•
Controller	NEW (((• wireless	UTW-C78XD	•	•	•	•	•	•	•	•	•	•	•	•	•
Room	wired	UTW-C55XA	•	•	•	•	•	•	•	•	•	•	•	•	•
Thermostat	NEW wireless	UTW-C58XD	•	•	•	•	•	•	•	•	•	•	•	•	•
Outdoor Sensor Transmitter	NEW (%	UTW-MOSXD	•	•	•	•	•	•	•	•	•	•	•	•	•
DE Modulos	NEW for X60-Port	UTW-M60XD	•	•	•	•	•	•	•	•	•	•	•	•	•
RF Modules	NEW for BSB-Port	UTW-MRCXD	•	•	•	•	•	•	•	•	•	•	•	•	•
Cascade Kit	NEW MARKET	UTW-KCCXD	_	_	_	_	_	_	_	_	•	•	•	_	_
Cascade Regulation Extension Kit	NEW D	UTW-KCEXD	_	_	_	_	_	_	_	_	•	•	•	_	_
Weh Sen/er	NEW	UTW-KWSXD	•	•	•	•	•	•	•	•	•	•	•	•	•
Web Server	NEW	UTW-KW1XD UTW-KW4XD	•	•	•	•	•	•	•	•	•	•	•	•	•

# SPECIFICATIONS

Туре								S	plit system						
Series name				High	Power ser	ies				Comfor	t series				
											0				
Capacity ran	nge (kW)			11	14	11	14	16	5	6	8	10	13	16	
		Heating capacity	kW	10.80	13.50	10.80	13.50	15.20	4.60	6.50	8.00	10.30	13.70	16.20	
+7°C / +35°C	C floor heating *1	Input power	KVV	2.54	3.23	2.51	3.20	3.70	1.07	1.63	2.00	2.58	3.42	4.15	
		COP		4.25	4.18	4.30	4.22	4.10	4.30	4.00	4.00	4.00	4.00	3.90	
		Heating capacity	kW	10.77	12.00	10.77	13.00	13.50	4.31	5.59	6.39	8.69	12.31	13.94	
+2°C / +35°C	C floor heating *1	Input power	KVV	3.44	3.87	3.40	4.15	4.34	1.36	2.05	2.34	3.21	3.87	4.77	
		COP		3.13	3.10	3.17	3.13	3.11	3.16	2.73	2.73	2.71	3.18	2.92	
		Heating capacity	kW	10.80	12.00	10.80	13.00	13.50	4.80	5.60	7.00	8.10	11.55	12.40	
-7°C / +35°C	floor heating *1	Input power	IX V	4.32	5.08	4.28	5.18	5.40	1.77	2.24	2.54	3.52	4.37	4.77	
		COP		2.50	2.36	2.52	2.51	2.50	2.70	2.50	2.75	2.30	2.64	2.60	
		Heating capacity	kW	9.23	11.54	10.10	12.60	13.00	4.17	5.40	6.20	8.30	9.70	13.30	
+7°C / +45°C	C radiators *1	Input power	I I I	2.84	3.74	3.01	3.81	4.00	1.23	1.61	1.88	2.51	2.98	4.20	
		COP		3.25	3.10	3.35	3.30	3.25	3.38	3.35	3.30	3.30	3.26	3.17	
		Heating capacity	kW	9.16	11.45	10.02	12.50	13.00	4.05	5.10	5.90	7.00	9.20	11.00	
-7°C / +45°C	radiators *1	Input power	IX V	4.58	5.92	4.63	6.00	6.37	1.78	2.32	2.62	3.33	4.30	5.37	
		COP		2.00	1.93	2.16	2.08	2.04	2.28	2.20	2.25	2.10	2.14	2.05	
			<del></del>		6.0(3.0×2 pcs.)										
,	Hydraulic unit Model name							WSYA050DA WSYA065DA WSYA080DA WSYA095DA WSYA128DA WSYA155DA							
Power source	Power source				V, 50Hz		Ø 400V, 50H				1Ø 230				
Water circula	ation	Rated	L/min	31.2	39.0	31.2 25.0 / 50.0	39.0	43.8	14.3	18.6	22.9	27.2	36.7	44.4	
D: :		Min / Max					9.0 / 18.3   10.0 / 23.3   14.3 / 28.3   16.7 / 35.0   25.0 / 50.0   25.0 / 50.0								
Dimensions			mm	800 × 450 × 457					1034×450×480 52.5						
Weight (Net)	,		kg	42 16					52.5						
Buffer tank of	ressel capacity		L		25										
	ter temperature ra	ngo	°C			8~60	· · · · · · · · · · · · · · · · · · ·								
	onnection diameter		mm			o~ou Ø25.4 / Ø25.4									
Outdoor unit			del name	WOVC442LCT	WOYG140LCT			MOVK460LCT	Ø25.4 / Ø25.4  AOYA18LALL   AOYA24LALL AOYA30LBTL AOYA45LBTL AOY54L,						
Power source		IVIO	uei iiaiiie		W010140L01		Ø 400V, 50H		AUTA	IOLALL	1Ø 230		AUTA45LBTL	AU154LJD1L	
	UC	Rated		10.8	13.6	3.60	4.80	5.50	5.16	7.25	8.27	10.40	13.70	17.10	
Current		Max	A	21.0	24.0	8.50	9.50	10.50		.80	11.22	16.00	19.00	24.50	
Noise level (	(Sound pressure)	IVIGA	dB(A)	55 *2	56 *2	53*2	55*2	56*2		19*3	40 *3	55*2	55*2	55.5*2	
Dimensions	(		mm	33		290 × 900 × 3		- 00		90 × 300	578×790×315	830×900×330	1290×900×330		
Weight (Net)					92		99							105	
Refrigerant Refrigerant			,		R410A			R410A							
Refrigerant amount kg			2.50					1.25 1.70 2.10 3.35 3.40							
Additional refrigerant charge amount g/m			50						20	20	40	50	40		
		Liquid				Ø9.52				3.35	Ø6.35	Ø9.52	Ø9.52	Ø9.52	
	iameter Gas		mm			Ø15.88					Ø15.88	Ø15.88	Ø15.88	Ø15.88	
Connection	ength.	Min / Max	m		5 / 20				5 / 15 5 / 15 15 15		5 / 20	5 / 20	5 / 20		
DIDE -	ength (chargeless)	Max	m		15						20	20	20		
Height difference Max			m	15				15 15			20	20	20		
H	icigni unicicno	IVICIA	1111	I		13				J	10	20	20	20	

Туре	Monobloc system					
Series name			Compa	ct series		
			•			
Capacity range (kW)			8	10		
	Heating capacity	kW	8.00	10.00		
+7°C / +35°C floor heating*1	Input power	KVV	1.78	2.30		
	COP		4.50	4.35		
	Heating capacity	kW	7.40	8.10		
+2°C / +35°C floor heating*1	Input power	KVV	8 8.00 10 1.78 2 4.50 4 7.40 8 2.73 3 2.71 2 7.10 8 2.93 3 2.42 2 7.80 9 2.23 2 3.50 3 6.50 7 2.98 3 2.18 2 2 WPYA080LA WPYY 1Ø 230V, 50Hz 22.9 10.0/30.0 10.0 8.30 10 8.31 5 × 850 × 33 82 8 8 Ø25.4 / Ø25.4 R410A 1.5 8 ∼ 55	3.00		
	COP		2.71	2.70		
	Heating capacity	kW	7.10	8.00		
-7°C / +35°C floor heating *1	Input power	KVV	2.93	3.32		
	COP		2.42	2.41		
	Heating capacity	kW	7.80	9.80		
+7°C / +45°C radiators *1	Input power	KVV	2.23	2.88		
	COP		3.50	3.40		
	Heating capacity	kW	6.50	7.00		
-7°C / +45°C radiators *1	Input power	KVV	2.98	3.31		
	COP		2.18	2.11		
Monobloc unit	Mo	del name	WPYA080LA	WPYA100LA		
Power source			1Ø 230	V, 50Hz		
Water circulation	Rated	L/min		28.7		
vvator orrodiation	Min / Max	27111111	8 8.00 1.78 4.50 7.40 2.73 2.71 7.10 2.93 2.42 7.80 2.23 3.50 6.50 2.98 2.18 WPYA080LA W 1Ø 230V, \$\frac{2}{3}\$ 10.0 \tag{3}\$ 81.5 \times 850 82 84 84 \tag{2}\$ 84 \tag{4}\$ 87 \tag{4}\$ 88 \tag{2}\$ 84 \tag{4}\$ 87 \tag{4}\$ 88 \tag{2}\$ 88 \tag{2}\$ 84 \tag{4}\$ 87 \tag{4}\$ 88 \tag{2}\$ 88 \tag{2}\$ 84 \tag{4}\$ 87 \tag{4}\$ 88 \tag{2}\$ 88 \tag{2}\$ 84 \tag{4}\$ 87 \tag{4}\$ 88 \tag{5}\$ 88 \tag{5}\$ 88 \tag{6}\$ 88 \	10.0 / 30.0		
Current	Rated	Α	8.30	10.20		
Noise level (Sound pressure)		dB(A)	51*2	51* <sup>2</sup>		
Dimensions H×W×D		mm	881.5 ×	850 × 330		
Weight (Net)		kg	8	32		
Expansion vessel capacity		L		8		
Water pipe connection diameter	Flow / Return	mm	Ø25.4	/ Ø25.4		
Refrigerant			R4	10A		
Refrigerant amount		kg	1	.5		
Leaving water temperature range		°C	8 ~ 55			
Operation range	Heating	°C	-20	~ 35		

- \*1. The values of heating capacity/power input/COP are based on measurement of EN14511 standard. Usage environment, such as operation of the heating equipment, room temperature, and controller adjustments, may cause disparities between practically determined and these values.

  \*2. Sound pressure level measured at distance of 1m from the device and at a height of 1.5m above ground in free field

  \*3. Sound pressure level measured at distance of 5m from the device and at a height of 1.5m above ground in free field

# FUJITSU GENERAL LIMITED

1116, Suenaga, Takatsu-ku, Kawasaki 213-8502, Japan http://www.fujitsu-general.com/

\*"WATERSTAGE" is a worldwide trademark of FUJITSU GENERAL LIMITED and is a registered trademark in Japan and other countries or areas.
 \*The colors may be different from the actual colors because this catalog is printed matter.
 \*Specifications and design subject to change without notice for further improvement.
 Please check with your dealer





Distributed by :